

CU BOULDER - CITI Training

Affiliate With Another Institution

Last Updated: 2018-10-02

Login:

Step 1: Go to: https://citiprogram.org.


Step 2: Log in. – You have 2 options on this site:

(1) Log in – use your CITI credentials for access.

(2) Log in Through My Institution – use your CU Login Name and IdentiKey Password for Single Sign On (SSO) access.)

(Do not use the Register option, your account is already in the system.)

If you do not remember your CITI credentials, contact <u>CITI support</u> or the IRB Office at <u>irbadmin@colorado.edu</u>.





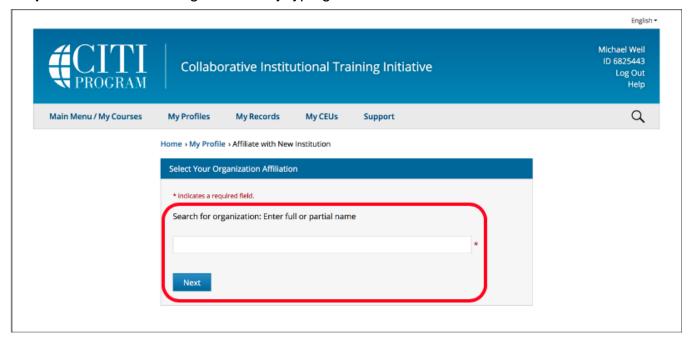
Add New Institution:

After you login, the screen will refresh to the Main Menu. Follow these 4 steps to add a new institution.

Step 1: Click the **Affiliate With Another Institution** and select **Affiliate With Another Institution** from the dropdown.

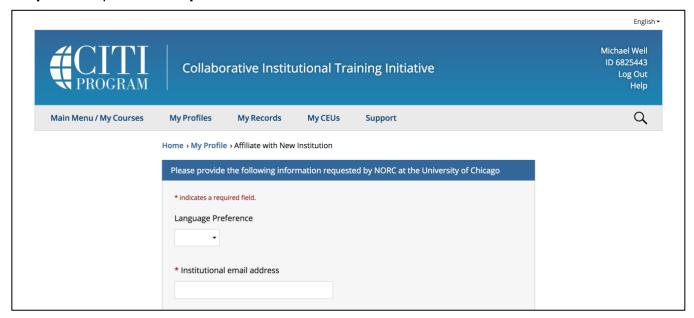


Step 2: Search for the organization by typing their name in the box. Click Next.

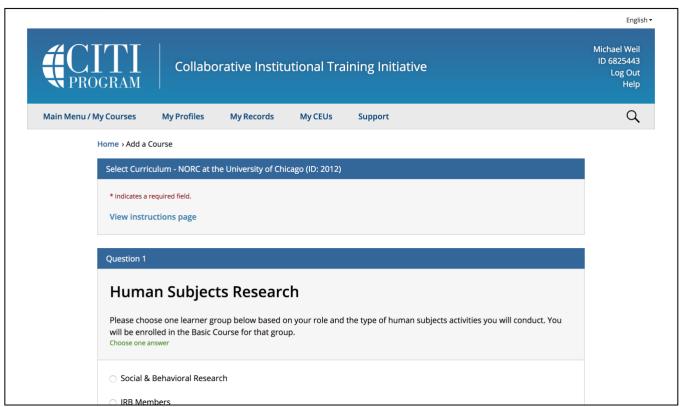




Step 3: Complete the required fields on the form. Click Next at the bottom of the form.



Step 4: On the *Add a Course* page, respond to the **Questions** to select the appropriate course from the offered curriculum. Click **Submit** at the bottom of the page.





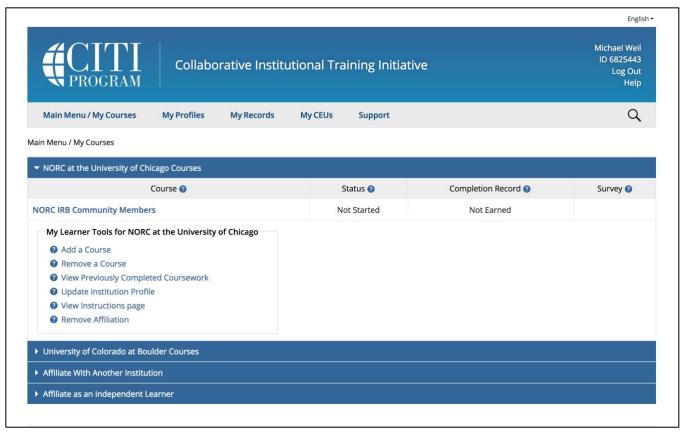
Complete Course Modules:

On the Main Menu, all of your affiliated institutions are listed.

From the dropdown under each institution, complete the modules for the course you have selected.

To complete a course, click the **course title** in the Course column from the table in the dropdown. – Modules may vary based on institutional requirements.

When the course is completed, you will receive a verification email from CITI.





Print Completion Report:

Step 1: Return to the Main Menu when finished and select the according institution.

Step 2: From the table in the dropdown, click **View-Print-Share** under the Completion Record column. – Use your printer settings to create a PDF or print a hard copy.

If the CU Boulder IRB Office has requested this report, attach the electronic copy to your eRA submission.

