How to Read the Work-study Employer View Screen



STEP 1:

Navigate From Main Menu to Financial Aid > CU Financial Aid > CU Work Study > CU Work Study Employer View

STEP 2:

Enter search criteria:

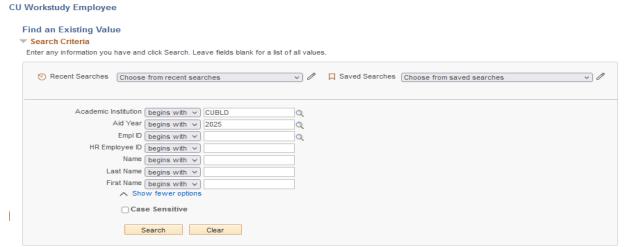
Academic Institution: CUBLD

Aid Year: **2025** (for the 2024-25 aid year)

Empl ID: **Student ID (9 digits)** - This is the student ID not the HR Emplid or search by name HR Employee ID: **Student HR Employee ID (6 digits)** - however this will only work if they have prior earning or were employed the previous year and the id carried over. After the first pay period that the student had earnings processed against their award, it will be updated automatically.

Name: you can also search by name but may need other fields since there are other students who may have the same name.

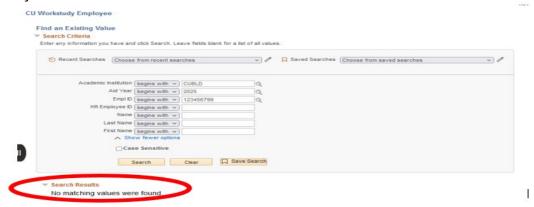
Click Search



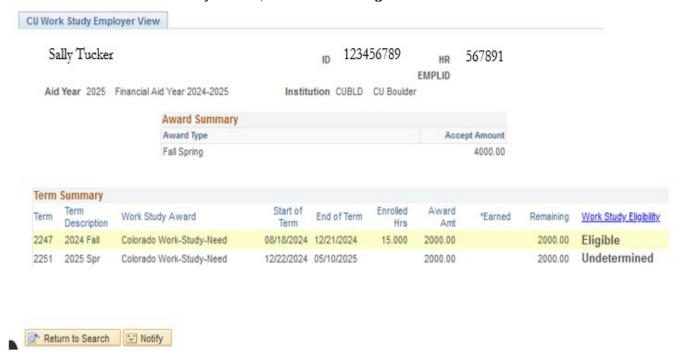
STEP 3

Review search results

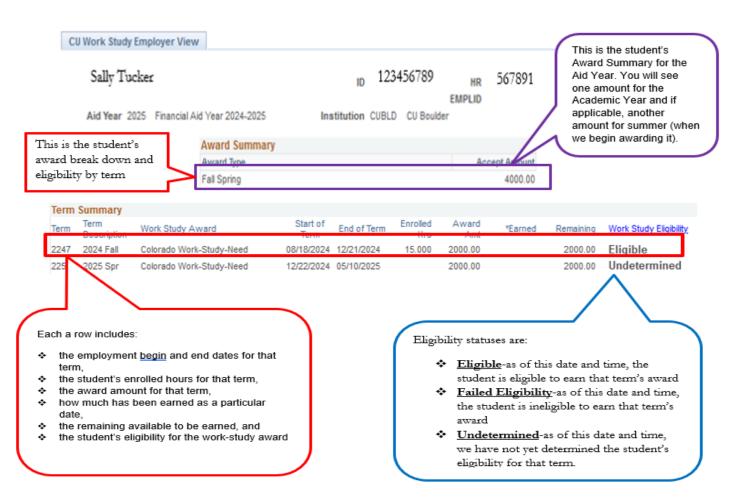
a. If search brings back no matching values, student does not have a work-study award for this aid year.



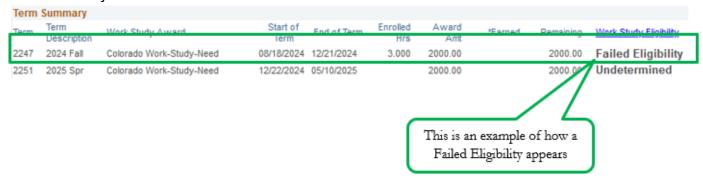
b. If a student has a work-study award, the search brings back results.



You must now review for eligibility.



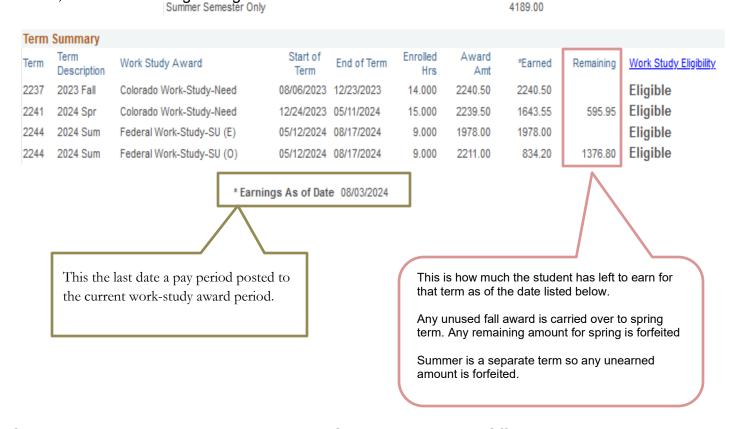
If a student has failed eligibility, you will see the screen below and the student is not eligible to earn their work-study award for that term:



Once a student begins earning their award. You can view this screen to see how much they have earned, what is remaining through a certain date.

Summer Semester Only

4189.00



If you have any questions, please contact the Student Employment Office at 303-492-7349.